### Q1 What school do you currently attend?

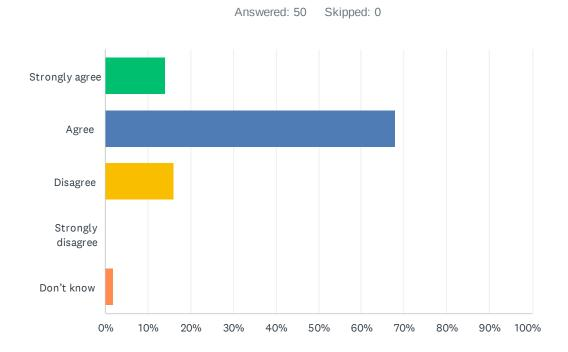
Answered: 50 Skipped: 0



#### 2024-25 EIPS Annual Feedback Survey: For Students

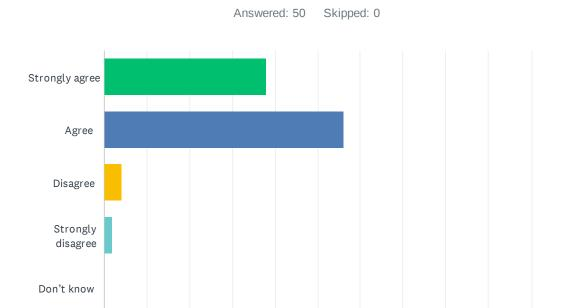
ANSWER CHOICES	RESPONSES	
Ardrossan Junior Senior High	0.00%	0
Bev Facey Community High	0.00%	0
Clover Bar Junior High	0.00%	0
F.R. Haythorne Junior High	0.00%	0
Fort Saskatchewan Christian	0.00%	0
Fort Saskatchewan High	0.00%	0
Fultonvale Elementary Junior High	100.00%	50
Lakeland Ridge	0.00%	0
Lamont High	0.00%	0
Next Step Fort Saskatchewan	0.00%	0
Next Step Sherwood Park	0.00%	0
Next Step Vegreville	0.00%	0
Rudolph Hennig Junior High	0.00%	0
Salisbury Composite High	0.00%	0
Sherwood Heights Junior High	0.00%	0
SouthPointe School	0.00%	0
Strathcona Christian Academy Secondary	0.00%	0
Vegreville Composite High	0.00%	0
TOTAL		50

### Q2 At school, my individual learning needs are met.



ANSWER CHOICES	RESPONSES	
Strongly agree	14.00%	7
Agree	68.00%	34
Disagree	16.00%	8
Strongly disagree	0.00%	0
Don't know	2.00%	1
TOTAL		50

### Q3 At school, I'm encouraged to do my best.



40%

50%

60%

70%

80%

90%

100%

0%

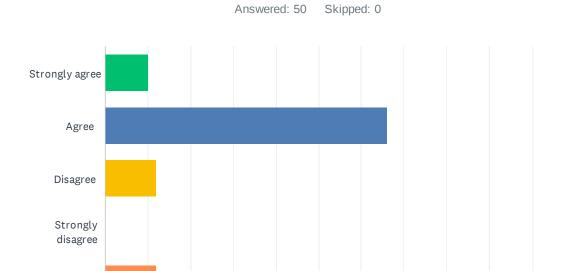
10%

20%

30%

ANSWER CHOICES	RESPONSES	
Strongly agree	38.00%	19
Agree	56.00%	28
Disagree	4.00%	2
Strongly disagree	2.00%	1
Don't know	0.00%	0
TOTAL		50

### Q4 I'm demonstrating growth in literacy.



40%

50%

60%

70%

80%

90%

100%

Don't know

0%

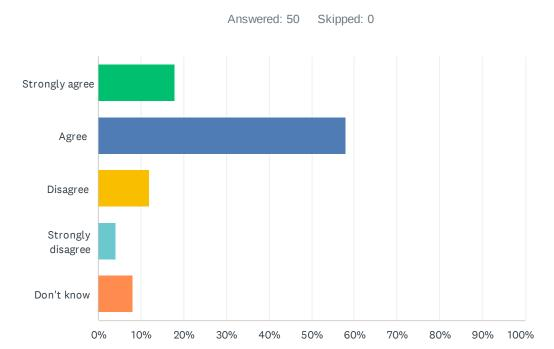
10%

20%

30%

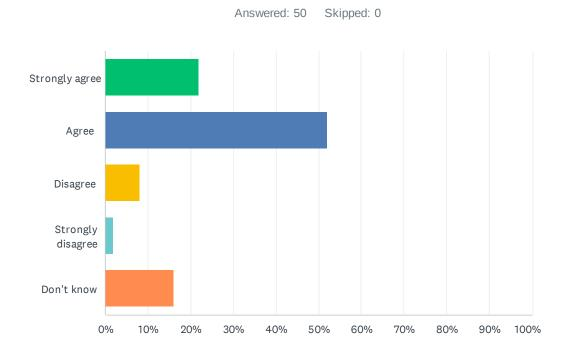
ANSWER CHOICES	RESPONSES	
Strongly agree	10.00%	5
Agree	66.00%	33
Disagree	12.00%	6
Strongly disagree	0.00%	0
Don't know	12.00%	6
TOTAL		50

### Q5 I'm demonstrating growth in numeracy.



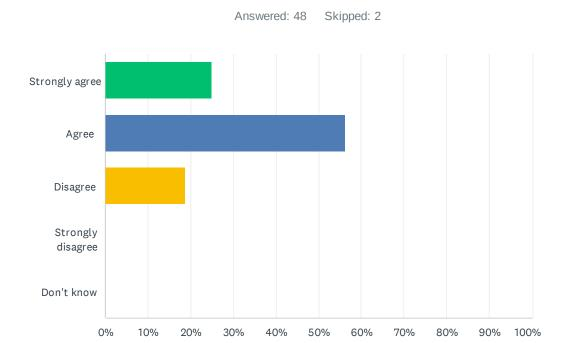
ANSWER CHOICES	RESPONSES	
Strongly agree	18.00%	9
Agree	58.00%	29
Disagree	12.00%	6
Strongly disagree	4.00%	2
Don't know	8.00%	4
TOTAL		50

## Q6 I have an understanding of First Nations, Métis and Inuit culture and history.



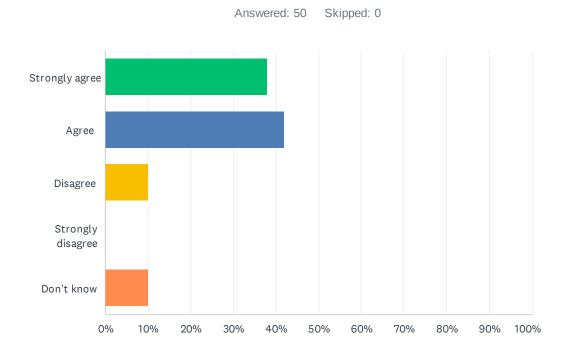
ANSWER CHOICES	RESPONSES	
Strongly agree	22.00%	11
Agree	52.00%	26
Disagree	8.00%	4
Strongly disagree	2.00%	1
Don't know	16.00%	8
TOTAL		50

### Q7 I'm learning the knowledge, skills and attitudes necessary to be successful in life.



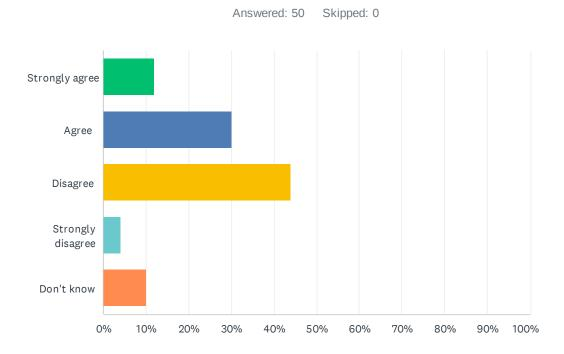
ANSWER CHOICES	RESPONSES	
Strongly agree	25.00%	12
Agree	56.25%	27
Disagree	18.75%	9
Strongly disagree	0.00%	0
Don't know	0.00%	0
TOTAL		48

### Q8 I feel supported by my school as I prepare for life beyond high school.



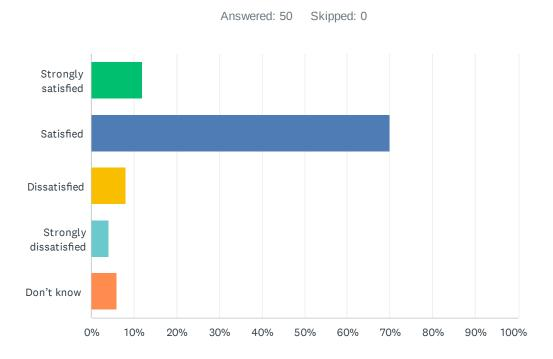
ANSWER CHOICES	RESPONSES	
Strongly agree	38.00%	19
Agree	42.00%	21
Disagree	10.00%	5
Strongly disagree	0.00%	0
Don't know	10.00%	5
TOTAL		50

### Q9 I find my school work interesting and am engaged in my learning.



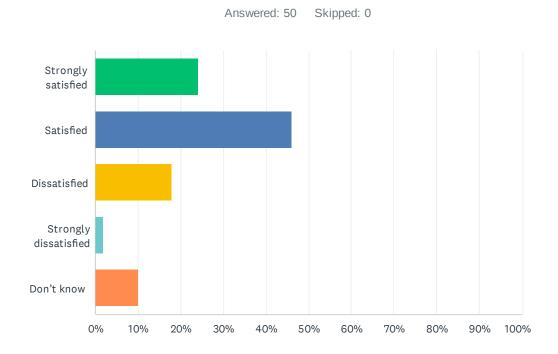
ANSWER CHOICES	RESPONSES	
Strongly agree	12.00%	6
Agree	30.00%	15
Disagree	44.00%	22
Strongly disagree	4.00%	2
Don't know	10.00%	5
TOTAL		50

## Q10 How satisfied are you with the quality of education you're receiving at your school?



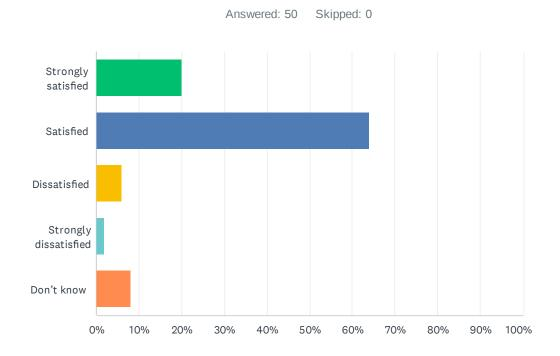
ANSWER CHOICES	RESPONSES	
Strongly satisfied	12.00%	6
Satisfied	70.00%	35
Dissatisfied	8.00%	4
Strongly dissatisfied	4.00%	2
Don't know	6.00%	3
TOTAL		50

### Q11 How satisfied are you with the quality of teaching you're receiving?



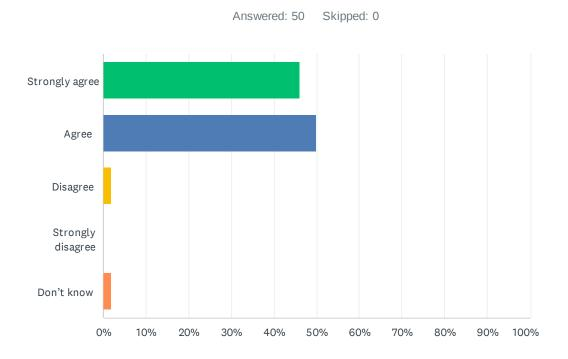
ANSWER CHOICES	RESPONSES	
Strongly satisfied	24.00%	12
Satisfied	46.00%	23
Dissatisfied	18.00%	9
Strongly dissatisfied	2.00%	1
Don't know	10.00%	5
TOTAL		50

### Q12 How satisfied are you with the leadership at your school?



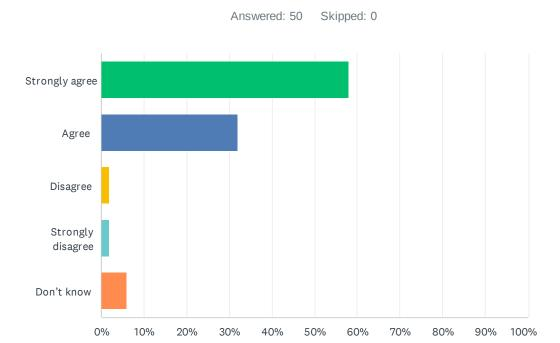
ANSWER CHOICES	RESPONSES	
Strongly satisfied	20.00%	10
Satisfied	64.00%	32
Dissatisfied	6.00%	3
Strongly dissatisfied	2.00%	1
Don't know	8.00%	4
TOTAL		50

## Q13 My school encourages students to be responsible, respectful and engaged citizens.



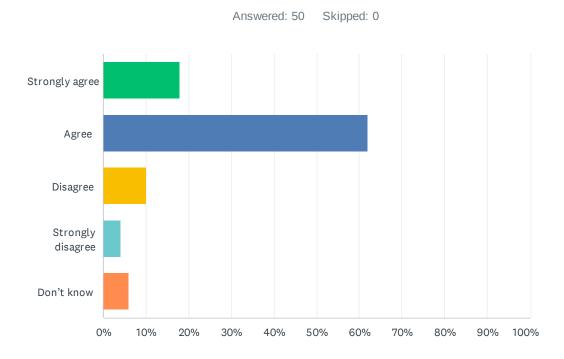
ANSWER CHOICES	RESPONSES	
Strongly agree	46.00%	23
Agree	50.00%	25
Disagree	2.00%	1
Strongly disagree	0.00%	0
Don't know	2.00%	1
TOTAL		50

### Q14 The staff at my school care about me.



ANSWER CHOICES	RESPONSES	
Strongly agree	58.00%	29
Agree	32.00%	16
Disagree	2.00%	1
Strongly disagree	2.00%	1
Don't know	6.00%	3
TOTAL		50

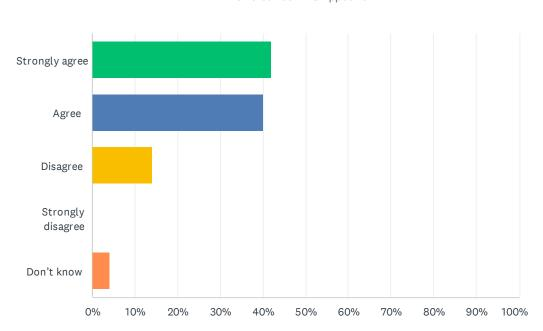
### Q15 My school expects students to behave responsibly, and if not, they're dealt with fairly.



ANSWER CHOICES	RESPONSES	
Strongly agree	18.00%	9
Agree	62.00%	31
Disagree	10.00%	5
Strongly disagree	4.00%	2
Don't know	6.00%	3
TOTAL		50

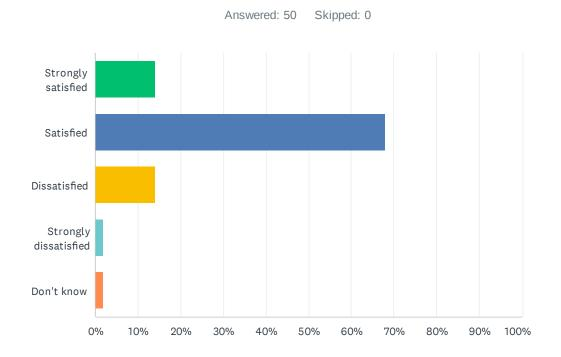
### Q16 My school is safe.

Answered: 50 Skipped: 0



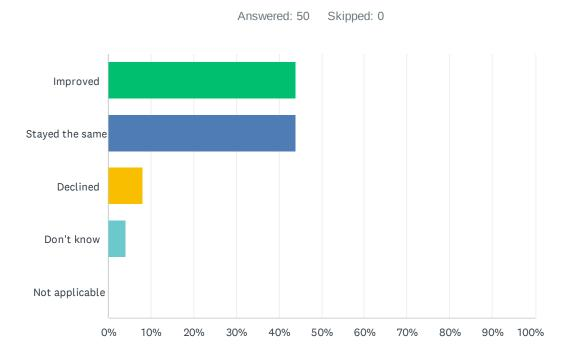
ANSWER CHOICES	RESPONSES	
Strongly agree	42.00%	21
Agree	40.00%	20
Disagree	14.00%	7
Strongly disagree	0.00%	0
Don't know	4.00%	2
TOTAL		50

## Q17 How satisfied are you with the resources available to support your learning?



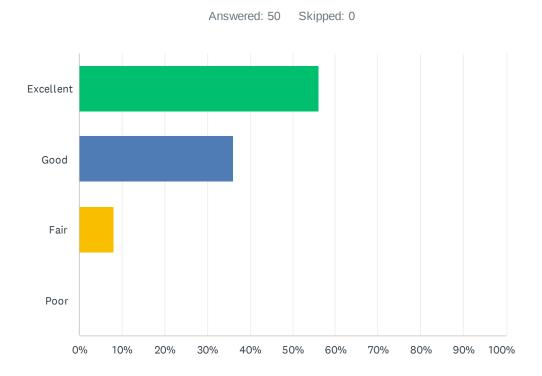
ANSWER CHOICES	RESPONSES	
Strongly satisfied	14.00%	7
Satisfied	68.00%	34
Dissatisfied	14.00%	7
Strongly dissatisfied	2.00%	1
Don't know	2.00%	1
TOTAL		50

## Q18 In your opinion, has the quality of education you've experienced improved, stayed the same or declined in the past three years?



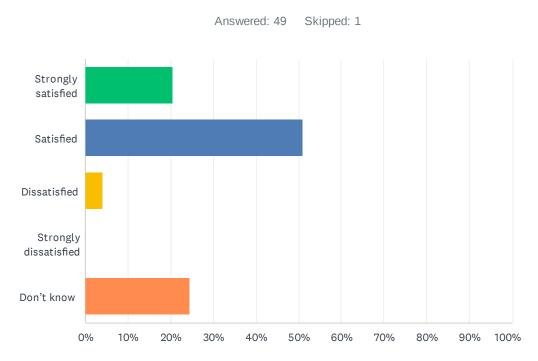
ANSWER CHOICES	RESPONSES	
Improved	44.00%	22
Stayed the same	44.00%	22
Declined	8.00%	4
Don't know	4.00%	2
Not applicable	0.00%	0
TOTAL		50

### Q19 How do you rate the physical condition of your school?



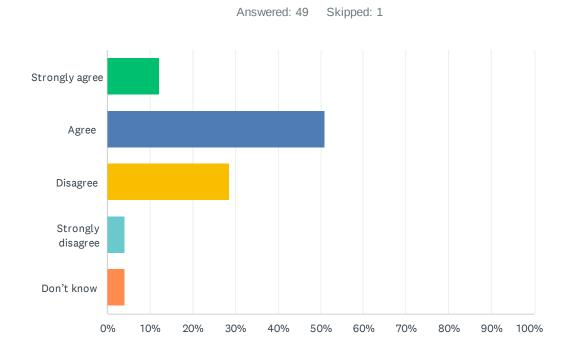
ANSWER CHOICES	RESPONSES	
Excellent	56.00%	28
Good	36.00%	18
Fair	8.00%	4
Poor	0.00%	0
TOTAL		50

Q20 How satisfied are you with the opportunities provided for your parents and caregivers to be involved in your education? Refer to the EIPS Parent Engagement overview for examples of involvement and engagement opportunities that help support student success.



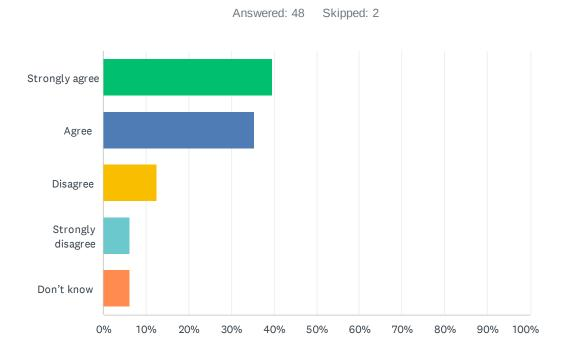
ANSWER CHOICES	RESPONSES	
Strongly satisfied	20.41%	10
Satisfied	51.02%	25
Dissatisfied	4.08%	2
Strongly dissatisfied	0.00%	0
Don't know	24.49%	12
TOTAL		49

### Q21 Teachers keep me informed about my progress and achievement in my courses.



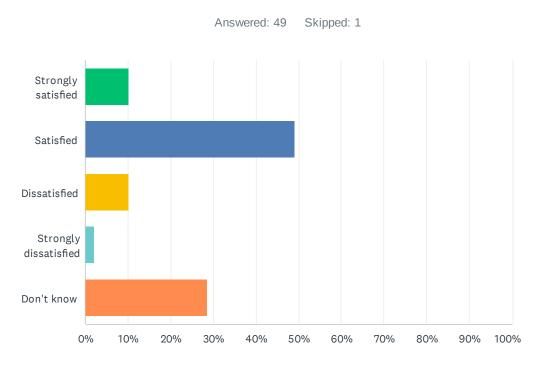
ANSWER CHOICES	RESPONSES	
Strongly agree	12.24%	6
Agree	51.02%	25
Disagree	28.57%	14
Strongly disagree	4.08%	2
Don't know	4.08%	2
TOTAL		49

## Q22 I can openly and honestly communicate with teachers, staff and students at my school.



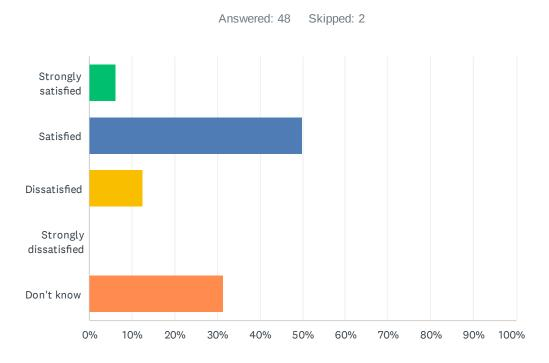
ANSWER CHOICES	RESPONSES	
Strongly agree	39.58%	19
Agree	35.42%	17
Disagree	12.50%	6
Strongly disagree	6.25%	3
Don't know	6.25%	3
TOTAL		48

Q23 How satisfied are you with the Division's commitment to engaging stakeholders—including students—about matters that affect decision-making and public education?Refer to the list of recent public engagement efforts throughout EIPS for examples of involvement and engagement opportunities.



ANSWER CHOICES	RESPONSES	
Strongly satisfied	10.20%	5
Satisfied	48.98%	24
Dissatisfied	10.20%	5
Strongly dissatisfied	2.04%	1
Don't know	28.57%	14
TOTAL		49

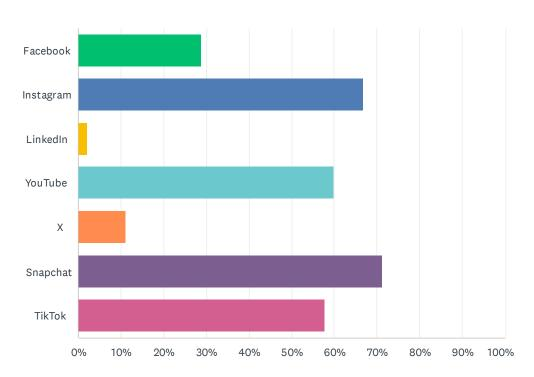
Q24 How satisfied are you with the Division's commitment to advocating for public education? Refer to the Board Advocacy page for examples of ongoing advocacy work of the Board of Trustees.



ANSWER CHOICES	RESPONSES	
Strongly satisfied	6.25%	3
Satisfied	50.00%	24
Dissatisfied	12.50%	6
Strongly dissatisfied	0.00%	0
Don't know	31.25%	15
TOTAL		48

# Q25 The Division and schools often share news and information on social media. Which of the following social media platforms do you use? Check all that apply.

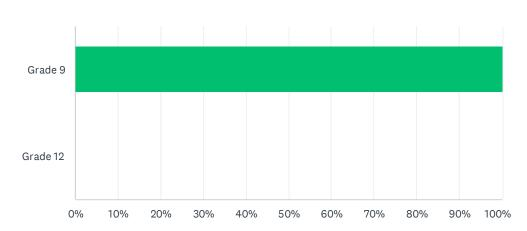




ANSWER CHOICES	RESPONSES	
Facebook	28.89%	13
Instagram	66.67%	30
LinkedIn	2.22%	1
YouTube	60.00%	27
X	11.11%	5
Snapchat	71.11%	32
TikTok	57.78%	26
Total Respondents: 45		

### Q26 What grade are you currently in?





ANSWER CHOICES	RESPONSES	
Grade 9	100.00%	19
Grade 12	0.00%	0
TOTAL	4	19